

Illustrated Parts List

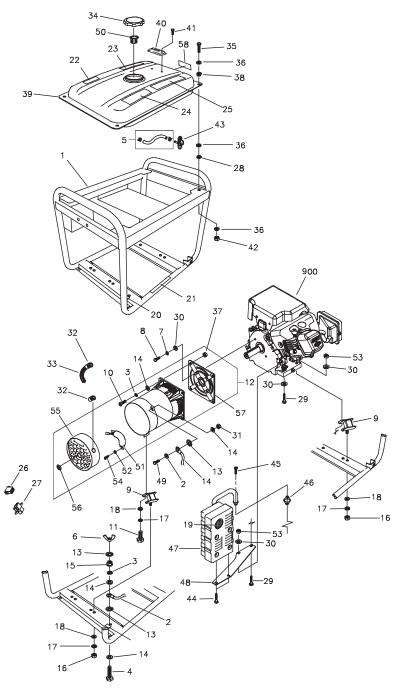
Portable Generator Model 030372



BRIGGS & STRATTON POWER PRODUCTS GROUP, LLC JEFFERSON, WISCONSIN, U.S.A.

Manual No. 204883A Revision - (01/11/2008)

EXPLODED VIEW - MAIN UNIT



Copyright © 2008 Briggs & Stratton Power Products Group, LLC. All rights reserved. No part of this material may be reproduced or transmitted in any form by any means without the express written permission of Briggs & Stratton Power Products Group, LLC.

2 BRIGGSandSTRATTON.COM

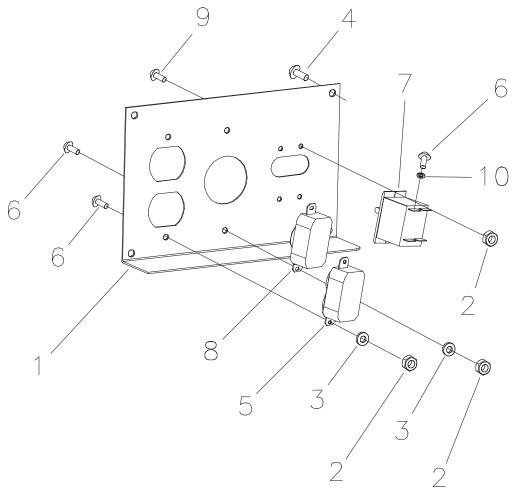
PARTS LIST - MAIN UNIT

1	Part # 205612GS 203694GS	Description CRADLE (Includes Items 20 & 21) WIRE, Ground	1 tem 34 35	Part # 204739GS *	Description CAP, Fuel SCREW, M6 × 30
2 3	*	WASHER, Lock, M8 Zinc Plated	36	*	WASHER, Flat, M6 x 24
4	*	HEX BOLT, M8 x 30, Zinc Plated	37	*	NUT, M8
5	791745	KIT, Fuel Line (cut to fit)	38	204749GS	GROMMET, Tank
6	204748GS	WING NUT	39	205614GS	ASSY, Tank, Fuel (Includes Items 22,
7	*	WASHER, Lock M8			23, 24, 25 & 58)
8	*	HHCS, 5/16 - 24	40	204744GS	GAUGE, Fuel
9	204735GS	ABSORBER, Vibration	41	*	SCREW, M5 x 10
10	*	SHCS, M8 x 30	42	*	NUT, Nylon, M6
11	*	HHCS	43	204743GS	VALVE, Fuel
12	204772GS	ASSY, Alt	44	*	HHCS, M6 1.0 x 12 with LW
13	*	WASHER, M8, Zinc Plated	45	*	SHCS, M6 - 1.0 x 20
14	*	WASHER, Flat, M8 x 16	46	697815	GASKET, Exhaust
15	*	HEX NUT, M8, Zinc Plated	47	188301GS	MUFFLER
16	*	NUT, M10	48	191785GS *	BRACKET, Muffler
17	*	WASHER, Lock, M10 Blk Zinc Plated	49		SCREW, M8 x 25
18		WASHER, Flat, M10	50	204742GS	FILTER
19 20	83083GS	SCREEN, Spark Arrest DECAL, Ground	51 52	204774GS	CAPACITOR WASHED Conneitor
20 21	B4986GS 200310GS	DECAL, Ground DECAL, Warning, Exhaust	52 53	204776GS *	WASHER, Capacitor
22	202997GS	DECAL, Warning CO	54	204777GS	NUT, Nylon, M8 SCREW, Capacitor
23	194984GS	DECAL, Warning GO DECAL, Warning Fuel	55	204777GS 204775GS	COVER, Alt
24	188333GS	DECAL, Warning Fuel Fill	56	204773GS	RUBBER
25	94480GS	DECAL, Fuel Instructions	57	203705GS	FLANGE, Alt
26	204740GS	WIRE END SEAT	58	197797GS	DECAL, Fuel Shut off
27	204741GS	WIRE END SEAT, White	900	§	ENGINE
28	204736GS	PAD, Plastic	000	3	ENGINE
29	*	HHCS, M8 x 35	Parts	Not Illustrated	
30	*	WASHER, Flat, M8 x 16		204883GS	MANUAL, Operator's
31	*	NUT, Nylon M8, Zinc Plated		BB3061BGS	Oil Bottle
32	204737GS	QUICK CONNECTOR		205613GS	KIT, Decals, Service
33	204738GS	TUBE			•

^{* -} Items without part numbers are common fasteners and are available at your local hardware store.

^{§ -} Contact Engine Manufacturer

CONTROL PANEL EXPLODED VIEW & PARTS LIST



Item	Part #	Description
1	203692GS	CONTROL PANEL (Includes decal)
2	*	NUT, Nylon
3	*	WASHER, M4 x 08
4	*	SCREW, M6 x 16
5	68759GS	OUTLET, 120/125V, 15/20a, Duplex
6	*	SCREW, Pan Head, M4x10
7	203527GS	CIRCUIT BREAKER, 15A
8	68867GS	OUTLET, 120/240V, 20a, Locking
9	*	SCREW, M3 x 06
10	*	LOCK WASHER

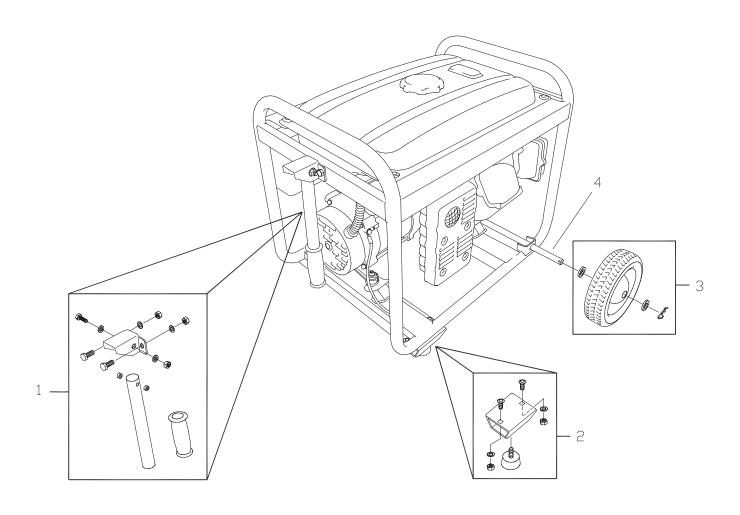
Parts Not Illustrated

205615GS DECAL, Control Panel

4 BRIGGSandSTRATTON.COM

 $^{^{\}star}$ - Items without part numbers are common fasteners and are available at your local hardware store.

WHEEL KIT EXPLODED VIEW & PARTS LIST



Item Part # 204780GS

DescriptionKIT, Handle
KIT, Pad Vibration Mount
KIT, Wheel 204778GS

204779GS 204548GS Axle